
FLEX OFFICE

System Furniture Catalog





DEAR CUSTOMER



Flexoffice System (S) Pte Ltd was established in 2005 as an office system supplier. We were known earlier as E&W Interiors Pte Ltd as a furniture system support group, specializing in panel upholstery and site installation. Since then, we ventured into system panel fabrication space planning and project management.

Our aim is to provide moderate to affordable pricing, customer's satisfaction & quality workmanship. Fast and efficiency in completing projects is our main forte.



GREEN FACT: Our products are designed to be durable for years of use and reuse and is a Singapore Green Building certified product.



SINGAPORE GREEN BUILDING **PRODUCT CERTIFICATE**

AWARDED TO Flexoffice System (S) Pte Ltd 5 Ang Mo Kio Industrial Park 2A #01-28 AMK Tech-2 Singapore 567760 FOR THE PRODUCT Modular Furniture PRODUCT BRAND FLEXOFFICE PRODUCT MODEL FLEX FLO ECO, FLEX FOCUS ECO, FLEX FIRM ECO, FLEX HYBRID ECO, FLEX FOCI ECO THE PRODUCT HAB BEEN ASSESSED ACCORDING TO THE ASSESSMENT GRITERIA OF BINGAPORE GREEN BUILDING PRODUCT CERTIFICATION SCHEME IT HAS BEEN AWARDED THE RATING SINGAPOR GREEN BUILDING ngs SGBC GOOD Director SGBC Pte Ltd Valid Till Certificate Number Original Issue Date Revised Date SGBP 4208 14 July 2021 13 July 2023

✓Good ✓/Very Good ✓/✓Excellent ✓/✓/Leader The use and reliance on this certificate is subject to the terms and conditions of the Singapore Green Building Product Certification Stream. Network certification may able to issued at the teacrestion of the Council. The certification statue may be verified at the Singapore Green Building Council website (www.splc.sg).



Our products are BizSafe certified and comply with the Workplace Safety and Health Council regulations.

Asia Pacific Network



Business Area

Address: 5 Ang Mo Kio Industrial Park #01-28 Singapore 567760

Contact Us

Tel: (65) 6556 4561 / 6481 5072 E-mail: enquiry@flexoffice.com.sg Website: www.flexoffice.com.sg

System

Partition

System Furniture Arrangement	5
Flex Flo 32.5T Partition	6-7
Flex Flo 58T Partition	8-9
- Flex Hybrid 32.5 + 58T Partition	10-11
Flex Firm 80T Partition	12-13
- Flex Office Partition	14
Flex Firm 80T Partition Types	15
Flex Flo 32.5T Partition Types	16-17
Flex Flo 58T Partition Types	18-19

Workstation

Flex Foci Workstation	20-21
Flex Foci Full Workstation	22-23
Flex 120 Workstation	24-25
Flex I Series (Height-Adjustable Desk)	26-27

Cabinet

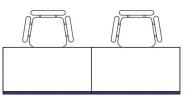
System Cabinet	28-29
Mobile Cabinet / Metal Cabinet	30-31

System Furniture Arrangement

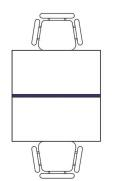
We often receive enquiries on System Furniture Arrangement in an office. Here we provide a few solutions on the Arrangement of Workstation and chairs for daily work life.

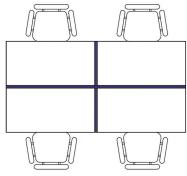


Single Rec-table. Where the origins begins.



Rec Side-By-Side. Simplest arrangement for space limit office. Good to make it as hot desking.





Rec Face-To-Face. Interview | hot desk.

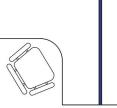
Rec Cluster of 4 Discussion I hot desk.



When you need a bigger

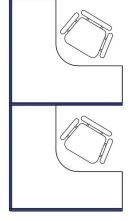
space.

L-Side-By-Side Space arrangement for privacy of the department.

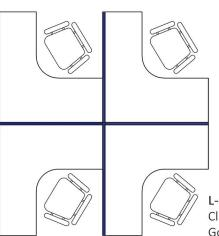




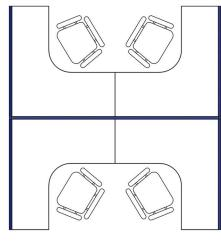
L-Face-To-Face For better concentration on works.



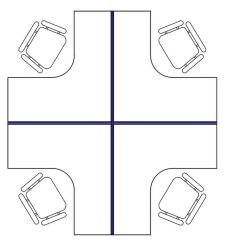
L-Back-To-Back Office will look nice and neat!



L-Back-To-Back Cluster of 4 / 6 / 8 Good for leader and listener!



L-Side-By-Side Cluster of 4 / 6 / 8 Easier for discussion between the users.



L-Face-To-Face Cluster of 4 / 6 / 8 Biggest space saver!

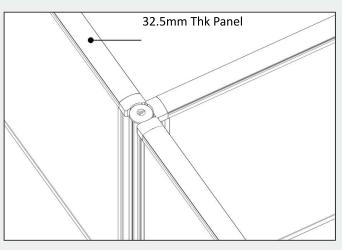
FLEX OFFICE



Elex Flo Eco 32.5T Partition

A space utilizing wizard that allows you to change the special structure freely.

The 32.5T partition system allows you to structure your space according to the type of work or the office space. It will change the atmosphere of your office with a durable structure and a wide variety of materials and color.





FLEX OFFICE

<u>07</u>

Flex Flo Eco 32.5T Partition

1200mm Height Partition c/w Mid-Raceway 1200mm Height Partial Glass Two-Tier Partition

Materials:

15-03 (Top Panel) 15-108 (Bottom Panel) Light Grey (Panel Frame) ZAFA (Tabletop) Space Grey (Mobile Pedestal)

Flex Flo 32.5T Material







Flex Focus Eco 58T Partition

Completion of perfect space are and wiring solution.

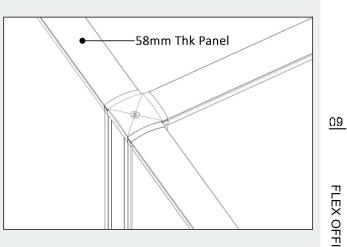
The 58T Partition is a representative partition of Flex Office, which has been popular for a long time. It provides the perfect solution for privacy and space area function, along with its placement.

The durable structure of the 58T Partition brings stability.

1200mm Height Partition c/w Base-Raceway

Materials:

Poly-carbonate (Top Panel) 15-108 (Bottom Panel) Graphite (Panel Frame) Shallow Chestnut (Tabletop) Shallow Chestnut & ZAFA (Cabinet)



Flex Flo 58T Material





Flex Hybrid Eco 32.5 + 58T Partition

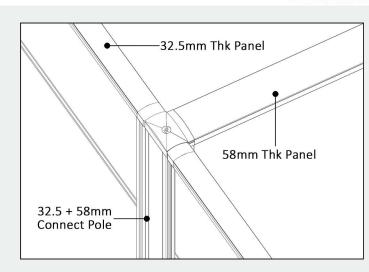
A range of space composition is possible through the use of partitions with two different thicknesses.

1650mm Height Partition c/wBase-Raceway 1200mm Height Partial Glass Two-Tier Partition

Materials:

15-07 (Top Panel), 15-13 (Bottom Panel) Light Grey (Panel Frame) Classic Light Grey (Tabletop) Impression Maple & ZAFA (Mobile Pedestal) ZAFA (Hanging Shelf & Flipper Door Cabinet)













Hanging Shelf

Flipper Door Cabinet



Flex Firm Eco 80T Partition

A durable structure, an interchangeble and rational space creating partition.

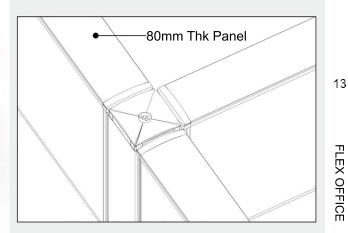
The 80T Partition is designed to be both versatile to meet the demands of your business and convenient to quickly reconfigure your workplace.

The durable structure of the 80T Partition brings stability.

1650mm Height Partition c/w Mid-Raceway & Base-Raceway

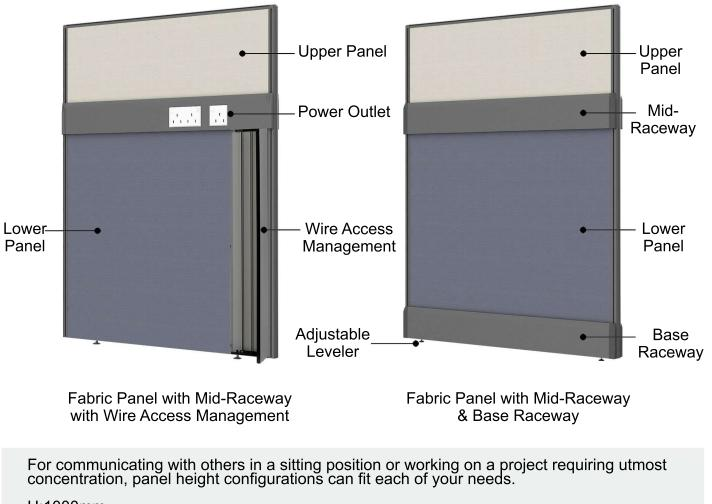
Materials:

15-09 (Top Panel), 15-108 (Bottom Panel) Light Grey (Panel Frame) Ancient Paulownia (Tabletop) Space Grey & ZAFA (Mobile Pedestal) ZAFA (Hanging Shelf & Flipper Door Cabinet)



Flex Firm 80T Material





H:1000mm

Ideal height and measurement for efficient communication while sitting down among team members.

H:1200 - 1350mm

Ideal height and measurement preserves privacy and blocks exterior distractions. Allows efficient communication suitable for various tasks within the sector.

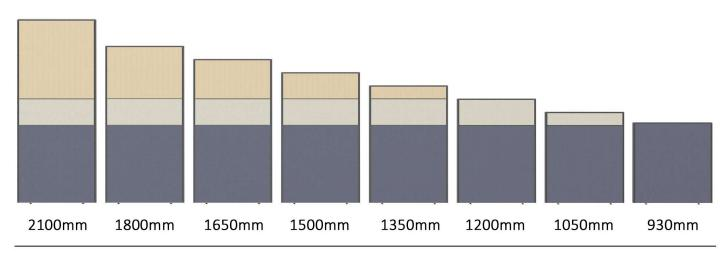
H:1500mm


More privacy is preserved to aid concentration of user. Various storage space options are available as well as different combinations of layout.

H:1800mm

Ideal height for tasks requiring strict privacy; suitable for creative tasks or information management tasks and human resource management.


The panel fabrics are available in 50 colors. (Please refer to p.86 - 87 for more details)





Fabric Panel : Mid-Raceway + Base Raceway Type


Two-Tier Fabric Panel 1200mm Height Three-Tier Fabric Panel 1500mm Height Partial Glass Two-Tier Fabric Panel 1200mm Height Partial Glass Three-Tier Fabric Panel 1500mm Height FLEX OFFICE



Flex Flo 32.5T Partition Types







Fabric Panel : Base Raceway Type

Full Fabric Panel 1200mm Height

Two-Tier Fabric Panel 1200mm Height

Three-Tier Fabric Panel 1200mm Height









Fabric Panel : Base Raceway Type

Partial Glass Two-Tier Panel 1200mm Height Full Glass Panel 1200mm Height

Two-Tier Glass Panel 1200mm Height

Three-Tier Glass Panel 1200mm Height





<u>17</u>

Fabric Panel : Base Raceway Type



Partial Glass Three-Tier Fabric Panel 1500mm Height








Fabric Panel : Mid-Raceway + Base Raceway Type

Three-Tier Fabric Panel 1500mm Height **Two-Tier Glass Panel** 1200mm Height

Three-Tier Glass Panel 1500mm Height







Fabric Panel : Mid-Raceway Type

Three-Tier Fabric Panel 1500mm Height Partial Glass **Three-Tier Fabric Panel** 1500mm Height

Three-Tier Glass Panel 1500mm Height

Flex Flo 58T Partition Types









Fabric Panel: Base Raceway Type

Full Fabric Panel 1200mm Height

Two-Tier Fabric Panel 1200mm Height

Three-Tier Fabric Panel Partial Glass Two-Tier Fabric Panel 1200mm Height 1200mm Height





Fabric Panel : Base Raceway Type

Full Glass Panel 1200mm Height **Two-Tier Glass Panel** 1200mm Height

Three-Tier Glass Panel 1200mm Height



Partial Glass Two-Tier Fabric Panel 1500mm Height

Partial Glass Three-Tier Fabric Panel 1500mm Height







Fabric Panel : Mid-Raceway + Base Raceway Type

Two-Tier Full Fabric Panel 1200mm Height Three-Tier Full **Fabric Panel** 1500mm Height Partial Glass Three-Tier Fabric Panel 1500mm Height







Fabric Panel : Mid-Raceway + Base Raceway Type

Partial Glass Two-Tier Fabric Panel 1200mm Height

Two-Tier Glass Panel 1200mm Height

Three-Tier Glass Panel 1500mm Height

<u>19</u>





Flex Foci Workstation

Flexible Partition

A new partition concept that breaks from the conventional structural limitations of office furniture.

Flex Foci utilizes screen panels, an office structure that enhances teamwork. Flex Foci goes well in any type of office.

Flex Foci Frame 1200mm Height Poly-carbonate Partition

<u>Materials:</u> Poly-carbonate (Panel) Light Grey (Panel Frame) Impression Maple (Tabletop) Light Grey (Metal base) Classic Light Grey & ZAFA (Mobile Pedestal)



Flex Foci Frameless

1200mm Height Fabric Partition

Materials:

15-104 & 15-108 (Panel) Shallow Chestnut (Tabletop) Graphite (Metal base) Shallow Chestnut & ZAFA (Mobile Pedestal)

Flex Foci Material





Flex Foci Full Workstation

The fluid and pratical screen partition that incorporates a light, efficient, and open office layout.

The Flex Foci Full achieves customer satisfaction even in limited office spaces. It is convenient to use and its simple design emphasizes its lineal beauty.

1200mm Height Full Fabric Frameless panel

Materials:

15-175 (Panel) Classic Light Grey (Tabletop) Shallow Chestnut & ZAFA (Mobile Pedestal)




The office layout is designed to improve effective communication amongst team members and use the space efficiently.

Flex Foci Full Material (12mm Thk Fabric Panel)



Fabric *Only available in fabric.





Flex 120 Frameless 1200mm Height Frameless Fabric Partition Panel Color (15-155) Tabletop (ZAFA), Mobile Pedestal (ZAFA), Metal base (Graphite Grey)



Flex 120 Space

The new standard for future office furniture.

A total office furniture system for the information age, Flex 120 Space introduces an innovative office furniture system that best suits the work environment of the advanced multimedia era.

Flex 120 Space Material





Flex 120 Frame 1200mm Height Frame Fabric Partition Panel Color (15-19), Panel Frame (White) Tabletop (Impression Maple), Metal base (White) FLEX OFFICE



Flex I Series Height-Adjustable Desk

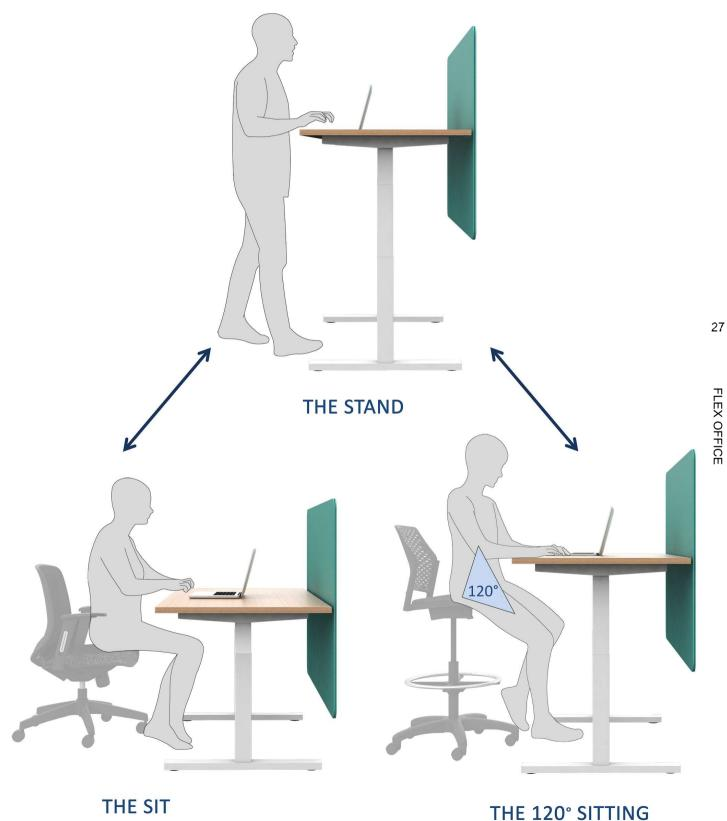
A height-adjustable desk customized to the user's need to create a healthier work environment.

The Flex I Series can be changed easily according to the user's specific work environment or his/her physical characteristics. It not only boosts the user's creativity and efficiency but also safeguards his/her health.

Height Adjustable Table (Improve your Office Ergonomics)

Get your body moving to minimize fatigue and improve concentration on work. The Flex I Series allow users to alternate between 3 working postures and keep our body in a healthy manner.

The Flex I Series, allows for alternating working postures between the 120° sitting, the stand and the sit with duration of 30 minutes for each posture.



FLEX OFFICE

High Cabinet

FLEX OFFICE

28

Provides a large storage capacity while saving



Open Shelf + Swing Door Cabinet

Use it as a bookshelf and storage space. Available in a variety of height choices to suit your storage needs.









F-OSOWH800.1800H Impression Maple



F-OSOWH800.2000H Shallow Chestnut



F-OSOWH800.2400H Ancient Paulownia





Open Shelf Cabinet

Designate areas where items such as books, ornamental plants, box storage organizers are stored to create a harmonious and neat appearance.



F-ISOL600.745H Space Grey



F-ISOL900.900H Classic Light Grey



F-ISOL800.1200H Impression Maple

F-ISOL800,1800H Shallow Chestnut



F-ISOL800.2400H Ancient Paulownia



Provides small storage space, even in limited space.





Top Hung Cabinet Paired with low cabinets. Ancient Paulownia

Hanging Shelf Attach to Fabric Panel. ZAFA

Flipper Door Cabinet Attach to Fabric Panel. Impression Maple

Side Cabinet

FLEX OFFICE

Available in both mobile and fixed cabinets. You can place them together with our executive table series.





F-ISSL800.1200H Silver Grey



F-ISSL800.1000H

Silver Grey

Economical and long-lasting, with ease of care and maintenance.



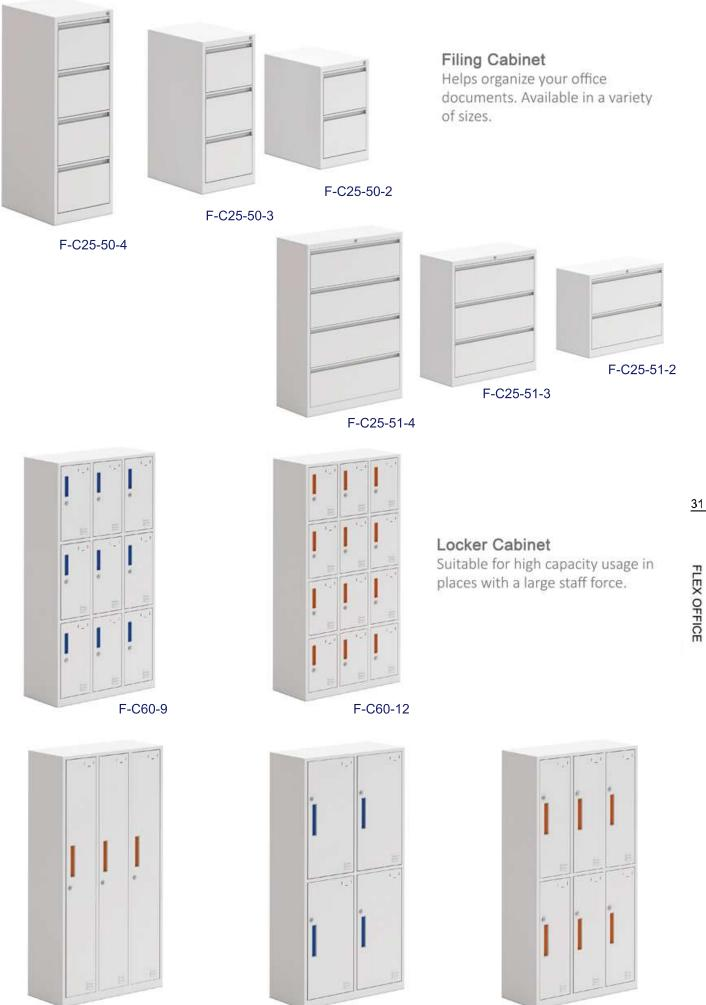
F-ISSL800.900H Silver Grey



F-ISSL800.850H Silver Grey



F-ISSL800.745H Silver Grey



F-C60-3



F-C60-6

Metal Base

Types

Metal Base Selection	33
Flex Square Leg	34-35
Flex Spider Leg	36
F-TF-307	37
F-TF-087	38
F-TF-088	39
F-TF-390	40
F-TF-382	41
F-TF-362	42
F-TF-366	43
F-TF-320	44
F-TF-321	45
F-TF-346	46-47
F-TF-348	48-49
<u>F-TF-349</u>	50-51
F-TF-351	48-49
<u>F-TF-383</u>	50-51
F-TF-358	52-53
F-TF-359	54-55
F-TF-368	56-57
F-TF-369	58-59
F-TF-380	60-61
<u>F-TF-389</u>	62-63
F-TF-392	64-65



F-TF-406

F-TF-408



F-TF-402

F-TF-409





Model: **Executive Desk** Material:Shallow Chestnut. ZAFA, White Size: 1800Lx800D

34



Flex Square Leg

Model: **Conference Table** Material: Classic Light Grey, Graphite Size: 2900Lx1500D



Model: Office Workstations Material: Shallow Chestnut, ZAFA, 15-158, White Size: 1500L x 700D x 1200H



Model: Flex Square Leg Metal Base Material: White

Flex Square Leg

Modular Design

Through its square, tubular construction, we are able to enhance the rigidity and sturdiness of highly modular concept that can be connected to other tables or arranged in a variety of ways.

The Square Leg provides strong support while being affordable.



Model: Office Workstations Material: Shallow Chestnut, ZAFA, Sandblasted Glass, Graphite Size: 1200Lx600Dx1200H

Flex Spider Leg

Modern Design

The Flex Spider Leg combines futuristic design with outstanding comfort. Its simple, sturdy and functional yet stylishly elegant.

Merging contemporary modernity with a classic solid wood top.





Model: Office Workstations Material: Shallow Chestnut, ZAFA, 15-11,15-106, White Size: 1200Lx600Dx1200H



Modern 'U' Shaped Design This classic design brings elegance and simplicity all in one.



Suitable for those who need a lightweight

metal leg.

Model: F-TF-307 Metal Base Material: White *Also available for Executive Desks & Meeting Table.



38 Futuristic Design

Bring your office into the modern age with this structural metal base.

Model: Office Workstations Material: Shallow Chestnut, ZAFA, 15-44, White Size: 1800Lx700Dx1100H

Simple yet elegant design brings a lively and natural feel to the office.



Model: F-TF-087 Metal Base Material: White



Model: Office Workstations Material: ZAFA, 15-106, 15-111, White Size: 1800Lx700Dx1100H



F-TF-088

Modern Design

Its modern design creates a modern aesthetic in the workplace.


39

Merging contemporary modernity with a classic solid wood top.



Lightweight Design The narrow structure of the Open Legs create a modern floating look. Model: Office Workstations Material: Shallow Chestnut , 15-108, Graphite Metal Size: 1400Lx70Dx1200H

Modern Open Leg design matches any Décor in offices or training rooms alike.



Model: F-TF-390 Metal Base Material: Silver Grey *Also available for Executive Desks & Meeting Table.



Model: Office Workstations Material: Classic Light Grey, ZAFA, 15-175, White Size: 1500Lx700Dx1200H



F-TF-382

Solid Open Leg

Provides a thick 'O' Shaped Leg with a strong, sturdy aesthetic.

Designing your workplace with a passion.

41

Model: F-TF-382 Metal Base Material: White *Also available for Executive Desks & Meeting Table.



Adjustable Height

Provides a degree of flexibility in managing the table height according to user's requirements.



Model: **Office Workstations** Material: ZAFA <u>w</u> Graphite Grey Edging, 15-18, White Size: 1500Lx700Dx1200H



Model: F-TF-362 Metal Base Material: White *Also available for Executive Desks & Meeting Table.



Adjustable Height

Provides a degree of flexibility in managing the table height according to user's requirements. Model: **Office Workstations** Material: ZAFA <u>w</u> Ancient Paulownia Edging, 15-108, White Size: 1500Lx700Dx1200H





Model: F-TF-366 Metal Base Material: White *Also available for Executive Desks & Meeting Table.



44

Model: **Conference Table** Material: Deep Eucalyptus, Chrome Size: 2900Lx1500D

F-TF-320

Luxury Style

Its classic silhoutte embodies the elegance and luxury from the early days of modern interior design.



Model: **Executive Table** Material: White, Chrome Size: 1800Lx800D



Luxury Style

Its classic silhoutte embodies the elegance and luxury from the early days of modern interior design. Model: Office Workstations Material: Ancient Paulownia, Graphite, Chrome Size: 2900Lx1500D





Model: **Executive Table** Material: Graphite, Chrome Size: 1800Lx800D



Model: Executive Desk Material: Space Grey, ZAFA, White Size: 1800Lx800D



Model: **Conference Table** Material: ZAFA, White Size: 2400Lx1200D



Model: Office Workstations Material: Classic Light Grey, ZAFA, 15-106, White Size: 1200Lx600Dx1200H

F-TF-346

Modern Design

This simplicity of the structure makes this metal base suitable for a more hi-tech interior.



Model: F-TF-346 Metal Base Material: White

Suitable for those who love modern design & technology.



Model: **Office Workstations** Material: Impression Maple, ZAFA, 15-44 Size: 1200L x 600D x 1200H



F-TF-348

Pipe Leg Design

The pipe leg brings a tubing appeal into the office with this fun and versatile design.



Model: F-TF-348 Metal Base Material: White



Futuristic Design

The Chrome Leg brings a unique sense of futuristic appeal. The metal leg is available in White, Light Grey, Silver Grey & Graphite Model: Office Workstations Material: Classic Oak, ZAFA, 15-75 Size: 1800Lx800Dx1200H





Model: F-TF-349 Metal Base Material: Chrome



Model: Office Workstations Material: Classic Light Grey, ZAFA, 15-155 Size: 1800L x 750D x 1200H



F-TF-351

A Leg Design

The A Leg creates a unique look for the workplace. Its streamlined shaped carries a futuristic appeal.



Model: F-TF-351 Metal Base Material: White



Thin Square Leg Design Creates an elegant floating effect with our thin Square Leg. Model: Office Workstations





Model: F-TF-383 Metal Base Material: White



Model: Executive Desk Material: Impression Maple, White Size: 1800Lx800D



F-TF-358

Model: **Conference Table** Material: Classic Light Grey, Graphite Size: 3000Lx1500D



Model: Office Workstations Material: Classic Light Grey, ZAFA, 15-175, White Size: 1500Lx750Dx1200H



Symmetrical Balance

The symmetrical 'A' shape of the metal base helps bring a feeling of calmness, dignity and stability to the workplace.



Model: F-TF-358 Metal Base Material: White

Symmetry creates a sense of order in the workplace.



Model: **Executive Desk** Material: Shallow Chestnut, ZAFA, White Size: 1800Lx800D



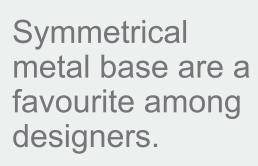
Model: **Conference Table** Material: Classic Light Grey, Graphite Size: 3000Lx1400D



Symmetrical Balance

The symmetrical 'A' shape of the metal base helps create spaces that feel restful and peaceful.

Model: **Office Workstations** Material: Classic Oak, ZAFA, 15-75, White Size: 1500Lx700Dx1100H





Model: F-TF-359 Metal Base Material: White



Model: **Executive Desk** Material: Classic Oak, ZAFA, White Size: 1800Lx800D





Model: **Office Workstations** Material: Shallow Chestnut, ZAFA, 15-15, White Size: 1450Lx750Dx 1200H



F-TF-368

Symmetrical Balance

The symmetrical 'A' shape of the metal base helps create spaces that feel restful and peaceful.

Designing your workplace with a passion. 57

Model: F-TF-368 Metal Base Material: White



Model: **Executive Desk** Material: Space Grey, ZAFA, White Size: 1800Lx800D

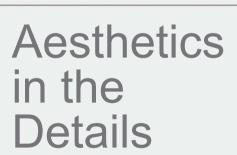


Model: Conference Table Material: Shallow Chestnut, White Size: 2800Lx1400D



High-Tech Style

Its straight lines and angles will appeal to those wishing to design their workplace with a modern technological aesthetic. Model: Office Workstations Material: Impression Maple, ZAFA, Polycarbonate, White Size: 1350Lx700Dx1200H



for your workplace ambience



59

Model: F-TF-369 Metal Base Material: White



Model: **Executive Desk** Material: Classic Oak, ZAFA, White Size: 1800L x 800D



Model: **Conference Table** Material: Shallow Eucalpytus, White Size: 3000L x 1500D



Model: **Office Workstations** Material: Golden Oak, ZAFA, 15-118, White Size: 1500Lx750D

F-TF-380

Contemporary design

The smooth curve of the metal base brings a breathe of fresh air into the classic table design.



Model: F-TF-380 Metal Base Material: White Ergonomic furniture creates a healthy and fashionable work space.



Model: **Executive Desk** Material: Ancient Paulownia, ZAFA, Graphite Size: 1800Lx800D

62






Industrial Style

The sharp slants of the metal base creates a distinctive industrial chic profile.

Model: Office Workstations Material: Shallow Chestnut, ZAFA, 15-104, Graphite Size: 1500Lx750Dx1200H



FLEX OFFICE

63

Unique Style & Design

> Model: F-TF-389 Metal Base Material: Graphite



Model: **Executive Desk** Material: Deep Eucalyptus, ZAFA, White Size: 1800Lx800D



Model: **Conference Table** Material: Ancient Paulownia, Graphite Size: 3000Lx1800D



Lightweight design The delicate design of the metal base creates a sense of elegance in the workplace. Model: Office Workstations Material: Impression Maple, ZAFA, Space Grey, 15-107, White Size: 1500Lx750Dx1200H

beautify create design

your office with a unique passion



Model: F-TF-392 Metal Base Material: White

Conference/Executive

Training / Folding Table

Flex Folding Table Arrangement	67
Flex Folding Table Type 1	68
Flex Folding Table Type 2	69
Flex Semi-Circular Folding Table	70-71

Discussion

Flex Conference Series	72-73
Flex Round Table Series	74-75

Executive

Flex Executive Series	76-77
-----------------------	-------

Flex Folding Table Arrangement

Designed to enhanced the value of communication in meetings of various types.

The overall layout of conference tables can be changed easily through a diverse combination of individual tables. The user no longer needs to be restrained due to the size and other characteristics of his/her conference rooms. Through differentiated design features, our range of folding table helps the user to create a very special conference environment









F-LS-4-14A-12



F-LS-4-6A-12/15/18

F-LS-4-6-12









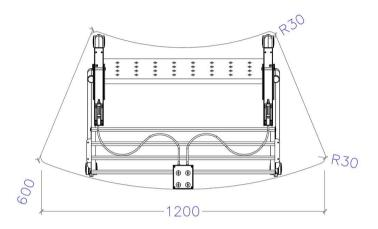
FLEX OFFICE

<u>69</u>

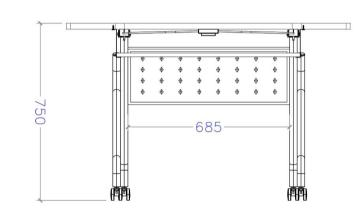
Flex Semi-Circular Folding Table

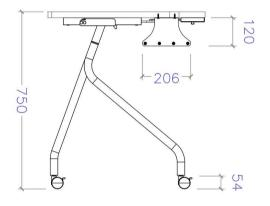
Folding table features sensitive design that enhances user concentration and offers a convenient space-saving mechanism.

Folding Table offers a convenient mechanism enabling easy folding. You may utilize the space more flexibly with such features as it can be freely moved and stored in a stacked state.













Meeting Table Arrangement



Lecture Hall Arrangement

Flex Conference Series

Our wide range of practical conference table available for various meeting space with trendy design.

With a bright, beautiful design, it will transform business meetings into hours of pleasant communication between people.



<u>72</u>



Tabletop: Classic Oak Wooden Leg: Space Grey Wooden Table 1850W 750D 745H & 2200W 750D 745H

> Tabletop: Classic Oak Square Base 5000W 1500D 745H

Tabletop: Ancient Paulownia U-Shaped Wooden Table 10500W 1500D 745H



Flex Round Table Series





900Ø*H745* Round Table Tabletop: ZAFA Metal Base: F-TF-351



1000Ø*H745* Round Table Tabletop: The Black Sky Metal Base: F-TF-369



Flex Executive Series

Clean, harmonious style, a forward looking design.

We offer a wide range of executive desks and drawer units that is suitable for bigger, private offices. Available in a wide range of styles, our Executive Table series is designed to cater your needs at cost-effective prices!





<u>76</u>



D1800 W800 H745 Table: Natural Cherry Mobile Pedestal: Natural Cherry





W1300 D1000 H745* Table: The Black SKy Side Cabinet: The Black Sky & ZAFA Customized Round Pole Leg: White 77

W2200 D800 H745 Table: Ancient Paulownia Cabinet: Ancient Paulownia + New Graphite Grey F-TF-321 & Modesty Panel: Graphite

Seating

Office Chair

Flex Office Chair Series 1	79-103
Flex Office Training Chair	104-105
Flex Office Leisure Chair	106-121

Lounge Chair

Flex Lounge Chair Series	122-135
Flex Lourige Chair Series	122-133

Custom Series

Flex Java Chair	136
Flex Board Pod	137

Flex Lago (High Back)

Description: PP Fixed Arms, Cushion Seat, Nylon Base, Gas Lift

Mechanism: Swivel, Tilt , Height Adjustable



Elegant curves with ergonomic designed for a comfortable backrest

<u>Mid-Back Chair</u> Description: PP Fixed Arms, Cushion Seat, Nylon Base, Gas Lift

Mechanism: Swivel, Tilt , Height Adjustable

Low-Back Chair Description: PP Fixed Arms, Cushion Seat, Nylon Base, Gas Lift

Mechanism: Swivel, Tilt , Height Adjustable

Low-Back Chair (No Armrest) Description: Cushion Seat, Nylon Base, Gas Lift

Mechanism: Swivel, Tilt , Height Adjustable



Mid-Back

Low-Back

Low-Back (No Armrest)

Flex Obligato (High Back)

Description: PP Fixed Arms, Cushion Seat, Nylon Base, Gas Lift

Mechanism: Swivel, Tilt , Height Adjustable



Mid-Back Chair Description: PP Fixed Arms, Cushion Seat, Nylon Base, Gas Lift

Mechanism: Swivel, Tilt , Height Adjustable

Low-Back Chair Description: *Available without Armrest PP Fixed Arms, Cushion Seat, Nylon Base, Gas Lift

> Mechanism: Swivel, Tilt , Height Adjustable



Low-Back Chair Description: *Available without Armrest PP Fixed Armrest, Cushion Seat, Nylon Base



F-DB008A01-AF

Description:

High Back Chair, Mesh Seat, Fabric Mesh Back & Headrest Adjustable PP Armrest Aluminium Base, Gas Lift,

Mechanism:

Swivel, Tilt , Height Adjustable

F-DB008A01-AF

Description: High Back Chair, Mesh Seat, Fabric Mesh Back & Headrest Adjustable PP Armrest Nylon Base, Gas Lift

Mechanism: Swivel, Tilt , Height Adjustable





F-XB008A01

Description: Mid Back Chair, PP Adjustabke Arms, Cushion Seat, Aluminium Base, Gas Lift, Fabric Mesh Back

*Available without Armrest

Mechanism: Swivel, Tilt , Height Adjustable

F-DB008C01

Description: Mid Back Chair, PP Fixed Arms, Cushion Seat, Aluminium Base, Gas Lift, Fabric Mesh Back

Mechanism: Tension Bar



F-DB007A01

Description:

High Back Chair, PP Adjustable Arms, Cushion Seat, Aluminium Base, Gas Lift, Fabric Mesh Back

Mechanism: Swivel, Tilt , Height Adjustable



F-XB007A01

Description: High Back Chair, PP Adjustable Arms, Cushion Seat, Aluminium Base, Gas Lift, Fabric Mesh Back

Mechanism: Swivel, Tilt, Height Adjustable



F-DB007C01

Description: Mid Back Chair, PP Fixed Arms, Cushion Seat, Aluminium Base, Gas Lift, Fabric Mesh Back



F-XB002A01-W Description:

Mid Back Chair, PP Fixed Arms, Cushion Seat, Nylon Base, Gas Lift, Fabric Mesh Back

Mechanism: Swivel, Tilt , Height Adjustable



Description: Mid Back Chair, PP Fixed Arms, Cushion Seat, Nylon Base, Gas Lift, Fabric Mesh Back

Mechanism: Swivel, Tilt , Height Adjustable

F-HY003A01-W Description:

Mid Back Chair, PP Fixed Arms, Cushion Seat, Aluminium Base, Fabric Mesh Back

Mechanism: Tension Bar





F-HY003A01-B

Description: Mid Back Chair, PP Fixed Arms, Cushion Seat, Aluminium Base, Fabric Mesh Back



Description:

High Back Chair, PP Fixed Arms, Cushion Seat, Aluminium Base, Gas Lift, Fabric / Leather Upholstery

Mechanism:

Swivel, Tilt, Height Adjustable



F-XB001A01

Description: High Back Chair, PP Fixed Arms, Cushion Seat, Aluminium Base, Gas Lift, Fabric / Leather Upholstery

Mechanism: Swivel, Tilt , Height Adjustable

F-HY001A01-B

Description: Mid Back Chair, PP Fixed Arms, Cushion Seat, Nylon Base, Fabric Mesh back

Mechanism: Tension Bar





F-HY004A01-02

Description: High Back Chair, PP Fixed Arms, Cushion Seat, Nylon Base, Gas Lift, Fabric Mesh Back & Headrest

Mechanism: Swivel, Tilt , Height Adjustable



F-XB0011A

Description: High Back Chair, PP Fixed Arms, Cushion Seat, Nylon Base, Gas Lift, Fabric Mesh Back & Headrest

Mechanism: Swivel, Tilt , Height Adjustable



F-XB011B

Description: Mid Back Chair, PP Fixed Arms, Cushion Seat, Nylon Base, Gas Lift, Fabric Mesh back

Mechanism: Swivel, Tilt , Height Adjustable



F-XB011C

Description: Mid Back Chair, PP Fixed Arms, Cushion Seat, Nylon Base, Fabric Mesh back

Mechanism: Tension Bar



F-YK-0078-1

Description: Mid Back Chair, PP Adj. Arms, Cushion Seat, Nylon Base, Gas Lift, Fabric Mesh Back

Mechanism: Swivel, Tilt , Height Adjustable



F-XB010-P (PU Leather)

Description: Low Back Chair, PP Fixed Arms, Cushion Seat, Nylon Base, Gas Lift, PU Leather Seat Back

Mechanism: Swivel, Tilt , Height Adjustable



F-XB010-F (Fabric)

Description: Low Back Chair, PP Fixed Arms, Cushion Seat, Nylon Base, Fabric Seat Back

Mechanism: Swivel, Tilt, Height Adjustable



F-XB006A01

Description: Mid Back Chair, Fixed Arms, Cushion Seat, Aluminium Base, Gas Lift, Fabric Mesh Back

Mechanism: Swivel, Tilt , Height Adjustable

F-DB006A01

Description: High Back Chair, PP Fixed Arms, Cushion Seat, Aluminium Base, Gas Lift, Fabric Mesh Back

Mechanism: Swivel, Tilt , Height Adjustable

F-XB006A01

Description: Mid Back Chair, PP Fixed Arms, Cushion Seat, Nylon Base, Gas Lift, Fabric Mesh Back

Mechanism: Swivel, Tilt , Height Adjustable

F-DB006A01

Description: High Back Chair, PP Fixed Arms, Cushion Seat, Nylon Base, Gas Lift, Fabric Mesh Back

Mechanism: Swivel, Tilt , Height Adjustable







Flex U-Trendy (High Back)

Description:

High Back Chair, PP Adjustable Arms, Cushion Seat, PP Plastic Backrest, Gas Lift, Nylon Base

Mechanism: Swivel, Tilt , Height Adjustable



Flex U-Trendy (Mid Back)

Description: Mid Back Chair, PP Adjustable Arms, Cushion Seat, PP Plastic Backrest, Gas Lift, Nylon Base

Mechanism: Swivel, Tilt , Height Adjustable



Flex U-Trendy (Low Back)

Description: Low Back Chair, PP Fixed Arms, Cushion Seat, PP Plastic Backrest, Gas Lift, Nylon Base

Mechanism: Swivel, Tilt, Height Adjustable



Flex Rimova (High Back)

Description:

High Back Chair, PP Adjustable Arms, Cushion Seat, Fabric Mesh Seat Back, Gas Lift, Nylon Base

Mechanism: Swivel, Tilt , Height Adjustable



Flex Rimova (Low Back)

Description:

Mid Back Chair, PP Adjustable Arms, Cushion Seat, Fabric Mesh Seat Back Gas Lift, Nylon Base

Mechanism: Swivel, Tilt , Height Adjustable



Flex Rimova (Low Back)

Description: *Available without arms Mid Back Chair, PP Fixed Arms, Cushion Seat, Fabric Mesh Seat Back, Gas Lift, Nylon Low Base

Mechanism: Swivel, Tilt, Height Adjustable



Flex Eomo (Nylon Base)

Description: *Available without Arms Mid Back Chair, PP Adj. Arms, Cushion Seat, Fabric Mesh Back, Gas Lift, Nylon Base

Mechanism: Swivel, Tilt , Height Adjustable

Flex Eomo (Nylon Low Base)

Description: *Available without Arms Mid Back Chair, PP Fixed Arms, Cushion Seat, Fabric Mesh Back Gas Lift, Nylon Low Base

Mechanism: Swivel, Tilt , Height Adjustable

Flex Eomo (Visitor Chair)

Description: *Available without Arms Mid Back Chair, PP Fixed Arms, Cushion Seat, Fabric Mesh Back, Gas Lift, Nylon Base

Mechanism: Tension Bar



Flex Envious (High Back)

Description: High Back Chair, PP Adj. Arms, Cushion Seat, Fabric Mesh Back, Gas Lift, Nylon Base

Mechanism: Swivel, Tilt , Height Adjustable



Flex Envious (Mid Back)

Description: Mid Back Chair, PP Adj. Arms, Cushion Seat, Fabric Mesh Back, Gas Lift, Nylon Base

Mechanism: Swivel, Tilt , Height Adjustable



Flex Envious (Visitor Chair)

Description: Mid Back Chair, PP Fixed Arms, Cushion Seat, Fabric Mesh Back, Gas Lift, Nylon Base

F-A320A01

Description: High Back Chair, PP Fixed Arms, Cushion Seat, Fabric Upholstery Nylon Base, Gas Lift,

Mechanism: Swivel, Tilt , Height Adjustable





F-A319A01

Description: High Back Chair, PP Fixed Arms, Cushion Seat, Fabric Upholstery Nylon Base, Gas Lift,

Mechanism: Swivel, Tilt , Height Adjustable





F-A321A01

Description: High Back Chair, PP Fixed Arms, Cushion Seat, Fabric Upholstery Nylon Base, Gas Lift,

Mechanism: Swivel, Tilt , Height Adjustable

F-A322A01

Description: High Back Chair, PP Fixed Arms, Cushion Seat, Fabric Upholstery Nylon Base, Gas Lift,

Mechanism: Swivel, Tilt , Height Adjustable







F-D-4005A Description: High Back Chair, PP Fixed Arms, Cushion Seat, Aluminium Base, Gas Lift, PU Leather Upholstery

Mechanism: Swivel, Tilt , Height Adjustable

F-D-4005B

Description: Mid Back Chair, PP Fixed Arms, Cushion Seat, Aluminium Base, Gas Lift, PU Leather Upholstery

Mechanism: Swivel, Tilt , Height Adjustable

F-D-4005C

Description: Mid Back Chair, PP Fixed Arms, Cushion Seat, Aluminium Base, PU Leather Upholstery

Mechanism: Tension Bar



F-D-5503A

Description:

High Back Chair, PP Fixed Arms, Cushion Seat, Aluminium Base, Gas Lift, Genuine / PU Leather Upholstery

Mechanism: Swivel, Tilt , Height Adjustable



F-D-5503B

Description: Mid Back Chair, PP Fixed Arms, Cushion Seat, Aluminium Base, Gas Lift, Genuine /PU Leather Upholstery

Mechanism: Swivel, Tilt , Height Adjustable



F-D-5503C

Description: Mid Back Chair, PP Fixed Arms, Cushion Seat, Aluminium Base, Genuine / PU Leather Upholstery





High Back Chair, Cushion Seat, Leather / PU Leather Upholstery, Aluminium Base, Gas Lift,

Mechanism: Swivel, Tilt , Height Adjustable

F-D-350B

Description: Mid Back Chair, Cushion Seat, Leather / PU Leather Upholstery, Aluminium Base, Gas Lift,

Mechanism: Swivel, Tilt , Height Adjustable

The Chair is supported through a multi-layered curved wooden back frame with sponge cushion seat.

*Wood Frame Color Subject to Availability.

Swivel, Tilt , H

Wooden Frame Color Selection







White Color

Dark Woodgrain

Light Woodgrain



F-D-5516A

Description: High Back Chair, Cushion Seat, Leather / PU Leather Upholstery, Aluminium Base, Gas Lift,

Mechanism: Swivel, Tilt, Height Adjustable





F-D-5516B

Description: High Back Chair, Cushion Seat, Leather / PU Leather Upholstery, Aluminium Base, Gas Lift, Mechanism: Swivel, Tilt , Height Adjustable



Seat Material available in:Pu / Genuine Leather Color Selection1) Polyurethane (PU) Leather
2) Genuine LeatherA1A2A3A4A5A6

*Color Subject to Availability.



F-D-5009A Description: High Back Chair, PP Fixed Arms, Cushion Seat, Aluminium Base, Gas Lift, Fabric / Leather Upholstery

Mechanism: Swivel, Tilt , Height Adjustable

<u>F-D-5009B</u>

Description: Mid Back Chair, PP Fixed Arms, Cushion Seat,Aluminium Base, Gas Lift, Fabric / Leather Upholstery

Mechanism: Swivel, Tilt , Height Adjustable

F-D-5009C

Description: Mid Back Chair, PP Fixed Arms, Cushion Seat, Aluminium Base, Gas Lift, Fabric / Leather Upholstery

Mechanism: Tension Bar



F-D-5016A

Description:

High Back Chair, PP Fixed Arms, Cushion Seat, Aluminium Base, Gas Lift, Fabric / Leather Upholstery

Mechanism: Swivel, Tilt , Height Adjustable



F-D-5016B

Description: High Back Chair, PP Fixed Arms, Cushion Seat, Aluminium Base, Gas Lift, Fabric / Leather Upholstery

Mechanism: Swivel, Tilt, Height Adjustable



F-D-5016C

Description: Mid Back Chair, PP Fixed Arms, Cushion Seat, Aluminium Base, Gas Lift, Fabric / Leather Upholstery







F-D-5015A Description: High Back Chair, PP Fixed Arms, Cushion Seat, Aluminium Base, Gas Lift, Fabric / Leather Upholstery

Mechanism: Swivel, Tilt , Height Adjustable

<u>F-D-5015B</u>

Description: Mid Back Chair, PP Fixed Arms, Cushion Seat,Aluminium Base, Gas Lift, Fabric / Leather Upholstery

Mechanism: Swivel, Tilt , Height Adjustable

F-D-5015C

Description: Mid Back Chair, PP Fixed Arms, Cushion Seat, Aluminium Base, Gas Lift, Fabric / Leather Upholstery

Mechanism: Tension Bar



F-JM-8010A

Description:

High Back Chair, PP Fixed Arms, Cushion Seat, Aluminium Base, Gas Lift, Fabric / Leather Upholstery

Mechanism: Swivel, Tilt , Height Adjustable



F-JM-8010B

Description: High Back Chair, PP Fixed Arms, Cushion Seat, Aluminium Base, Gas Lift, Fabric / Leather Upholstery

Mechanism: Swivel, Tilt, Height Adjustable



F-JM-8010C

Description: Mid Back Chair, PP Fixed Arms, Cushion Seat, Aluminium Base, Gas Lift, Fabric / Leather Upholstery



High Back Chair, PP Fixed Arms,

Cushion Seat, Aluminium Base,

Gas Lift, PU Leather Upholstery

Swivel, Tilt, Height Adjustable

F-D-5505A Description:

Mechanism:





Description: Mid Back Chair, PP Fixed Arms, Cushion Seat, Aluminium Base, Gas Lift, PU Leather Upholstery

Mechanism: Swivel, Tilt , Height Adjustable



F-D-5505C

Description: Mid Back Chair, PP Fixed Arms, Cushion Seat, Aluminium Base, PU Leather Upholstery

Mechanism: Tension Bar



F-D-5506A

Description: High Back Chair, PP Fixed Arms, Cushion Seat, Aluminium Base, Gas Lift, Genuine / PU Leather Upholstery

Mechanism: Swivel, Tilt , Height Adjustable



F-D-5506B

Description: Mid Back Chair, PP Fixed Arms, Cushion Seat. Aluminium Base.

Cushion Seat, Aluminium Base, Gas Lift, Genuine /PU Leather Upholstery

Mechanism: Swivel, Tilt , Height Adjustable



F-D-5506C

Description: Mid Back Chair, PP Fixed Arms, Cushion Seat, Aluminium Base, Genuine / PU Leather Upholstery



F-D-5526A

Description: High Back Chair, PP Fixed Arms, Cushion Seat, Aluminium Base, Genuine / PU Leather Upholstery

Mechanism: Swivel, Tilt , Height Adjustable

<u>F-D-5526B</u>

Description: Mid Back Chair, PP Fixed Arms, Cushion Seat, Aluminium Base, Genuine / PU Leather Upholstery

Mechanism:

Swivel, Tilt , Height Adjustable

F-D-5526C

Description: Mid Back Chair, PP Fixed Arms, Cushion Seat, Aluminium Base, Genuine / PU Leather Upholstery

Mechanism: Tension Bar



F-D-5014A

Description:

High Back Chair, Mahogany Fixed Arms, Cushion Seat, Aluminium Base, Genuine / PU Leather Upholstery

Mechanism: Swivel, Tilt , Height Adjustable



F-D-5014B

Description: Mid Back Chair, Mahogany Fixed Arms, Cushion Seat, Aluminium Base, Genuine /PU Leather Upholstery

Mechanism:

Swivel, Tilt , Height Adjustable



F-D-5014C

Description: Mid Back Chair, Mahogany Fixed Arms, Cushion Seat, Aluminium Base, Genuine / PU Leather Upholstery

F-XL-1879

Description: High Back Chair, Fixed Arms, Cushion Seat & Backrest Gas Lift, Aluminium Base

Mechanism: Swivel, Tilt , Height Adjustable



<u>F-XL-1880</u>

Description: Mid Back Chair, Fixed Arms, Cushion Seat & Backrest Gas Lift, Aluminium Base

Mechanism: Swivel, Tilt , Height Adjustable





F-XL-1882

Description: Mid Back Chair, Fixed Arms, Cushion Seat & Backrest Aluminium Base

F-XL-1871

Description: High Back Chair, Fixed Arms, Gas Lift, Aluminium Base, Fabric Mesh Headrest & Back

Mechanism: Swivel, Tilt , Height Adjustable



F-XL-1872

Description: Mid Back Chair, Fixed Arms, Gas Lift, Aluminium Base, Fabric Mesh Headrest & Back

Mechanism: Swivel, Tilt , Height Adjustable

F-XL-1873

Description: High Back Chair, Fixed Arms, Aluminium Base, Fabric Mesh Headrest & Back

Mechanism: Tension Bar





F-XL-1874

Description: Mid Back Chair, Fixed Arms, Aluminium Base, Fabric Mesh Headrest & Back







F-D-5535A

Description: High Back Chair, PP Fixed Arms, Cushion Seat, Aluminium Base, Genuine / PU Leather Upholstery

Mechanism: Swivel, Tilt , Height Adjustable

F-D-5526B

Description: Mid Back Chair, PP Fixed Arms, Cushion Seat, Aluminium Base, Genuine / PU Leather Upholstery

Mechanism: Swivel, Tilt , Height Adjustable

F-D-5530C

Description: Mid Back Chair, Fixed Arms, Cushion Seat, Aluminium Base, Genuine / PU Leather Upholstery

Mechanism: Tension Bar

F-F-337

Description:

High Back Chair, PU Plastic Arms, Wooden Frame Back, Cushion Seat, Aluminium Base, Genuine / PU Leather Upholstery

Mechanism: Swivel, Tilt , Height Adjustable

<u>F-F-338</u>

Description: High Back Chair, PU Plastic Arms, Cushion Seat, Aluminium Base, Genuine / PU Leather Upholstery





F-YK-9019L

Description: High Back Chair, PP Fixed Cushion Armrest,

Automatic Recliner, 5-Star Alum. Feet Genuine / PU Leather Upholstery

Mechanism: Swivel, Tilt , Height Adjustable

F-YK-9020L

Description: High Back Chair, PP Fixed Cushion Armrest, Automatic Recliner, 5-Star Alum. Feet Genuine / PU Leather Upholstery

Mechanism: Swivel, Tilt , Height Adjustable

F-F-338

Description:

High Back Chair, PU Plastic on Alloy Fixed Arms, Wooden Frame Back, Aluminium Base, Mesh Head & Backrest, Cushion Seat Mechanism: Swivel, Tilt , Height Adjustable





F-D-5521A Description:

High Back Chair, Padded Fixed Arms, Cushion Seat, Aluminium Base, Gas Lift Genuine / PU Leather Upholstery

Mechanism: Swivel, Tilt , Height Adjustable

F-D-5521B

Description: Mid Back Chair, Padded Fixed Arms, Cushion Seat, Aluminium Base, Gas Lift Genuine / PU Leather Upholstery

Mechanism: Swivel, Tilt , Height Adjustable

F-D-5521C

Description: Mid Back Chair, Padded Fixed Arms, Cushion Seat, Aluminium Base, Genuine / PU Leather Upholstery

Mechanism: Tension Bar



F-D-5522A

Description:

High Back Chair, Padded Fixed Arms, Cushion Seat, Aluminium Base, Gas Lift Genuine / PU Leather Upholstery

Mechanism:

Swivel, Tilt , Height Adjustable



F-D-5522B

Description: Mid Back Chair, Padded Fixed Arms, Cushion Seat, Aluminium Base, Gas Lift Genuine / PU Leather Upholstery

Mechanism:

Swivel, Tilt, Height Adjustable



F-D-5522C

Description: Mid Back Chair, Padded Fixed Arms, Cushion Seat, Aluminium Base, Genuine / PU Leather Upholstery



F-D-521A Description: High Back Chair, PP Fixed Arms, Cushion Seat, Aluminium Base, Gas Lift Genuine / PU Leather Upholstery

Mechanism: Swivel, Tilt , Height Adjustable

F-D-521B

Description: Mid Back Chair, PP Fixed Arms, Cushion Seat,Aluminium Base, Gas Lift Genuine / PU Leather Upholstery

Mechanism: Swivel, Tilt , Height Adjustable

F-D-521C

Description: Mid Back Chair, PP Fixed Arms, Cushion Seat, Aluminium Base, Genuine / PU Leather Upholstery

Mechanism: Tension Bar



F-DA200A

Description: High Back Chair PP

High Back Chair, PP Fixed Arms, Cushion Seat, Aluminium Base, Gas Lift Genuine / PU Leather Upholstery

Mechanism: Swivel, Tilt , Height Adjustable



F-DA200B

Description: Mid Back Chair, PP Fixed Arms, Cushion Seat, Aluminium Base, Gas Lift Genuine / PU Leather Upholstery

Mechanism: Swivel, Tilt , Height Adjustable



F-DA200C

Description: Mid Back Chair, PP Fixed Arms, Cushion Seat, Aluminium Base, Genuine / PU Leather Upholstery



F-XL-1921 (Folding Chair with Castors) Description: Low Back Chair, PP Fixed Arms, Cushion Seat, Fabric Mesh Back Nylon Base



F-XL-1922 (Folding Chair wo Castors) Description: Low Back Chair, PP Fixed Arms, Cushion Seat, Fabric Mesh Back Nylon Base



*Also available with Add-on Collapsible Table











F-XL-1900

Description: Low Back Chair, PP Collapsible Tabletop, Cushion Seat, Fabric Mesh Back Nylon Base

Mechanism: Folding Chair



F-XL-1901

Description: Low Back Chair, Cushion Seat & Back Nylon Base

Mechanism: Folding Chair

F-XL-1920

Description: Mid Back Chair, PP Fixed Armrests Cushion Seat, Fabric Mesh Back Nylon Base

Mechanism: Tension Bar



F-XL-1923

Description: Low Back Chair, PP Fixed Armrests Cushion Seat, Fabric Mesh Back Nylon Base


Mechanism: Folding Chair





Folding Chair







Nestable Chairs, ideal for space saving.





Beige- Color

Grey- Color



Grey Color

<u>F-B298-1</u> Black Color



<u>F-B298-3</u> Beige Color

<u>F-B298-3</u> Grey Color

F-B298-3 Black Color





F-TC-Y106-21 Grey Color Metal Base

F-TC-Y106-20A Black Color Metal Base









F-T106-8C

F-R106-8

F-R106-M

Abstract Geometry to bring a modern feel to your office.





 \prod

F-Y101B-1A

F-Y101C-4B

F-Y101D-4B

Modern Italian inspired design for that essential European look.



F-Y104D-3A

F-Y104H-6A

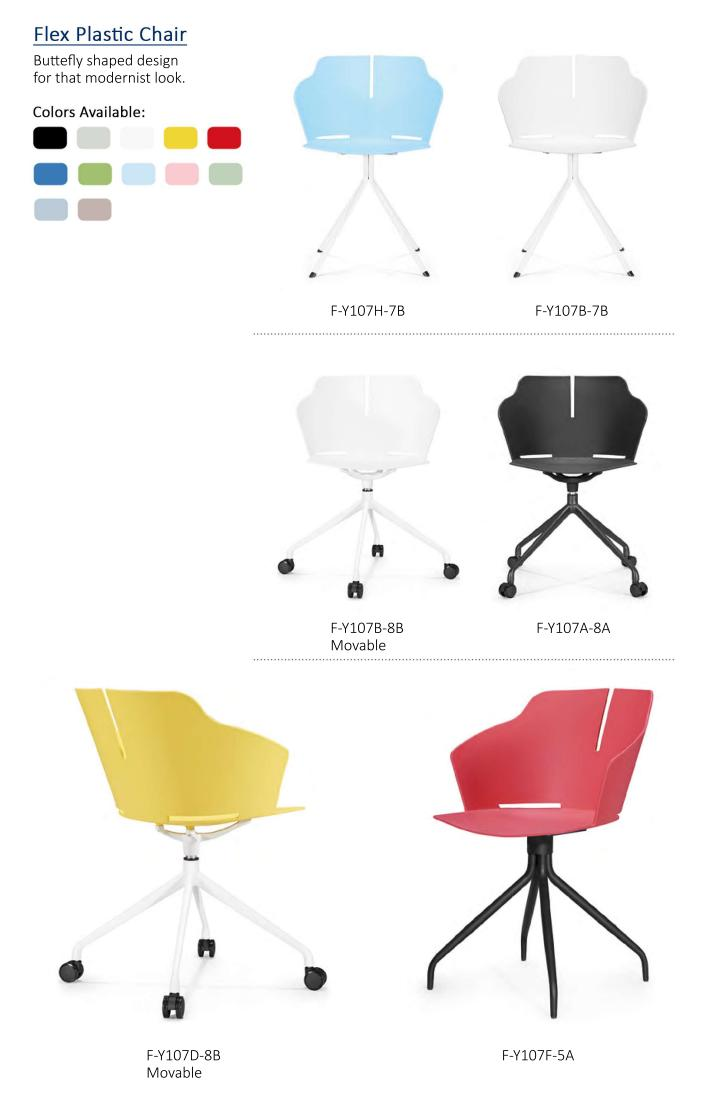


F-Y104C-5A

Colors Available:







Buttefly shaped design for that modernist look.

Colors Available:





F-Y107D-3B Movable F-Y107H-6B

F-Y107A-6A



Butterfly shaped design for that modernist look.





F-R107B-8B Movable



F-R107B-8A Movable



F-R107A-8A



F-R107A-8A Movable

Butterfly shaped design for that modernist look.



F-Y107L-M

F-Y107K-M





F-Y107i-M

F-Y107C-M



F-Y107B-M

F-R107A-M

Add a dash a futurism to your office decor.



Curves that will bring fun and joy to your office environment.

Colors Available:



F-Y105C-7A

F-Y105D-7B

F-Y105H-7B





Flex Bar Stools You sit comfortably thanks to the restful flexibility of the scooped seat.

Colors Available:

F-Y108G-M

F-Y108F-M



F-Y108D-M

F-Y108E-M



F-Y108A-M

F-Y108B-M

F-Y108C-M



F-Y108B-M

F-Y108G-M

F-T108-M



F-T108-M

F-T108-M







F-Y108K Electroplated Iron Feet



F-Y108i Electroplated Iron Feet



F-Y108D Black Iron Feet



F-Y108D White Iron Feet



F-Y108G Black Iron Feet F-Y108F Black Iron Feet F-Y108C Black Iron Feet F-Y108B White Iron Feet



F-Y109B-M

F-Y109C-M







F-Y109D-M

F-Y109F-M

F-Y109G-M



F-Y109F Black Iron Feet



F-Y109C Black Iron Feet



F-Y109B White Iron Feet



F-Y109D White Iron Feet



F-Y109L Chrome Plated Iron Feet



F-Y109K Chrome Plated Iron Feet



F-Y109i Chrome Plated Iron Feet



White Iron Feet

F-T109 Black Iron Feet

F-Y109G Black Iron Feet

F-Y109A Black Iron Feet





F-TC-S812 Product Size: Single Seater: 850L x 640D x 820H (mm)

F-TC-S813

Product Size: Three Seater: 1850L x 640D x 820H (mm)





F-TC-S815

Description: Single Seater Sofa Product Size: 650L x 720D x 750H (mm) F-TC-S815-2 Description:

Description:Product Size:Double Seater Sofa1250L x 720D x 750H (mm)





Description:

The fixed fabric cover is a soft yet durable fabric made of polyester. The cover is easy to keep clean as it can be wiped clean with a damp cloth.

Product Size:

Single Seater: 730L x 660D x 760H (mm) Three Seater: 1760L x 660D x 760H (mm)



F-TC-S814

Description: Single Seater Sofa **Product Size:** 1000L x 780D x 670H (mm)

F-TC-S814-2

Description: Double Seater Sofa **Product Size:** 1650L x 780D x 670H (mm)



F-TC-S804

Description: Three Seater Sofa



Description: Three Seater Sofa designed for comfort with high resilience sponge cushion. Product Size: 1860L x 880D x 820H (mm)



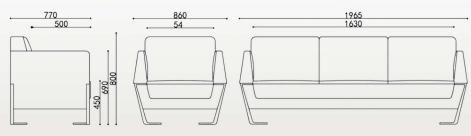
F-TC-S811

Description: Four Seater Sofa designed for comfort with high resilience sponge cushion. **Product Size:** 2640L x 820D x 820H (mm)



Description:

The seat and back cushions provide comfortable support for your body and easily regain their shape because they're filled with high resilience foam and polyester fibres.





F-TC-SF175

Description:

The seat and back cushions provide comfortable support for your body and easily regain their shape because they're filled with high resilience foam and polyester fibres.

Product Size: Single Seater Sofa: 1100L x 820D x 880H (mm) Three Seater Sofa: 2070L x 820D x 880H (mm)



F-TC-SF170

Description:

The seat and back cushions provide comfortable support for your body and easily regain their shape because they're filled with high resilience foam and polyester fibres. **Product Size:** Single Seater Sofa: 810L x 740D x 780H (mm) Three Seater Sofa: 1900L x 740D x 780H (mm)



F-TC-SF03

Description: Modular Sofa

Product Size:

Single Seater with Backrest: 620L x 660D x 800H (mm) Single Seater without Backrest: 620L x 660D x 400H (mm) Double Seater with Backrest: 1240L x 660D x 800H (mm) Double Seater without Backrest: 1240L x 660D x 400H (mm)





















Single Seater Sofa

Flex Zavano

during resting.

Description:

Combining superb style and comfort with durability and great value. It's square line & simple design is attractive and sturdy.



Two Seater Sofa

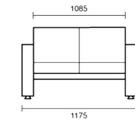
715

510

675 430

87

Three Seater Sofa



1625 1715





850



Three Seater Sofa

Single Seater Sofa

Flex Webvolno

Description:

Combining superb style and comfort with durability and great value. It's square line & simple design is attractive and sturdy.



Two Seater Sofa

Side Table

560

650

Main Table



Single Seater Sofa

Flex Uvino

Description:

Its L-Shaped armrest exudes a unique style with straight-lined look and beauty while providing the arms with exceptional comfort during resting.



Two Seater Sofa









Single Seater Sofa

Combining superb style and comfort with durability and great value. It's square line & simple design is attractive and sturdy.

Flex Belvino Description:

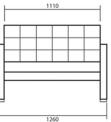


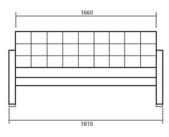
Two Seater Sofa

Two Seater Sofa



Three Seater Sofa





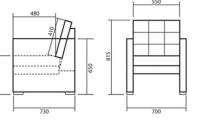


Single Seater Sofa

Flex Carvenno

Description:

It perfectly mixes minimalism with great design and materials creating a beautiful symmetry in design.







Three Seater Sofa



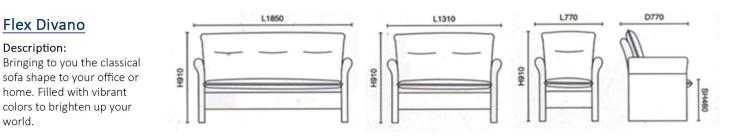


Flex Divano Description:

world.

Two Seater Sofa

Three Seater Sofa





Single Seater Sofa



Two Seater Sofa

Three Seater Sofa



Side Table

555

720



Main Table



Single Seater Sofa

Flex Galvano

Description: Its classic design makes it a popular model among our clients.



Two Seater Sofa

45

150

680

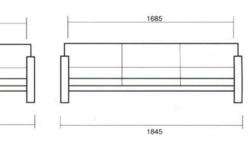
265



Three Seater Sofa

1120

1280



Flex Flauveno

Description: The rich padding adds a luxurious aesthetic to your office.







FLEX JAVA SELECTION





4







О





- Lift right-hand lever up to adjust the seat height without sitting on the chair.
- To lower seat height, lift right-hand lever up while seated.
- For optimal posture, thighs should be parallel with ground and both feet flat on the floor. This improves blood circulation and comfort.

2) SEAT POSITION LOCKING-RECLINER SYNCHRON MECHANISM

- The mechanism comes with 3 positions locking that allows the seatrest and backrest to tilt at the same time with the potential of stabilization.
- Turn clockwise the right-hand button to lock position. Turn clockwise again to unlock.

3) TENSION CONTROL

- Turn tension control clockwise for a more rigid back tilt and anti clockwise for a softer tension to suit control according to body weight.
- The tension control allows comfortable and relaxed seating according to body weight.

4) HEADREST

- With height and angle adjustment that provide ergonomic support for the neck to prevent cervical strains.

5) LUMBAR HEIGHT ADJUSTMENT

- Provide a good lower back support for individuals of different height.
- Shift the lumbar support upwards and downwards to the most comfortable position.

6) ADJUSTMENT ARMREST (71A)

 Height adjustment armrest with PP padding on top to provide comfortable resting position for the arms.

7) FIXED ARMREST (40A)

- Modern design PP injection fixed T-Armrest to provide a natural resting position for the arm.

8) NH1 BASE + R2 ROLLER

- With US BIFMA passed standard sleek nylon high base NH1 with R2 60mm nylon castor.

9) CC63 BASE

- Highly durable chrome sledge base.

Flex Board Pod

Creates a collaborative/functional space for office communication and occasional meetings. Unique style with acoustic material makes the Board Pod Series perfect to be used as a temporary meeting place as a part of your office furniture.

2-Person Meeting Board Pod



2000W x 800D x 1200H





2000W x 800D x 1500H

2000W x 800D x 1800H

FEATURES 40mm panels Wiring management integrated into panel Structure enhance panel (+++) suitable to hang TV Sofa with chrome base Fit media table link to T panel With 3 power sockets (4)integrated on table







2000W x 800D x 1200H

2000W x 800D x 1500H

2000W x 800D x 1800H

4-Person Meeting Board Pod







2000W x 1400D x 1200H

2000W x 1400D x 1500H 2000W x 1400D x 1800H

137

4-Person Meeting Pod Board Pod (Round Corner)

2-Person Meeting Pod Board Pod (Round Corner)







FLEX OFFICE

2000W x 1400D x 1200H

2000W x 1400D x 1500H 2000W x 1400D x 1800H

6-Person Meeting Board Pod



2000W x 2100D x 1200H



2000W x 2100D x 1500H

2000W x 2100D x 1800H

6-Person Meeting Pod Board Pod (Round Corner)







2000W x 2100D x 1200H

2000W x 2100D x 1500H 2000W x 2100D x 1800H

Materials

Melamine/Metal

Flex Frame / Flex Metal Base	139
Flex Tabletop Types / Flex Laminate	140
Flex Melamine Selection	141

Fabric

Flex Panel Fabric	142-143
Flex Acoustic Master	144-145

Flex Frame

Standard Sizes

Dimensions

Flex Flo 32.5mm (Thk)	
Flex Focus 58mm (Thk)	
Flex Focus 80mm (Thk)	

Materials

The Aluminium frame is covered in powder coated paint to match seamlessly into any environment. The Aluminium frame is manufactured in China.



<u>137</u>

Flex Metal Base

Materials

The Aluminium base is covered in powder coated paint to match seamlessly into any environment. The Aluminium base is manufactured in China.



*Color Disclaimer

Black

Flex Materials may not look exactly as they appear on your computer screen. They may differ in appearance from one monitor to another due to several factors including individual settings (such as brightness and contrast), variances between monitor manufacturers, and different monitor types.

Flex Tabletop Types

Table depth with more than 1200mm will have limited color selection.







L-Shaped Top with Curve & Round Return

Rectangular Top



L-Shaped Top with Curve & Transition Return



L-Shaped Top with Straight Return

Flex Laminate

Standard Laminate Color







3854-12 oak 雪花橡木

3369-14 Oak 北美橡木



灰铁



高原云杉



3283-82 Oak 银波原木



Transition Top





3848-12 Pear

深灰尤加利



3178-14 Oak 诺卡琳娜



3487-12 walnut 经典胡桃

<u>140</u>

Flex Melamine

Our table and cabinet is made of MFC (melamine faced chipboard) worktop in selected melamine color complete with matching 1.5mm Thk PVC edging & carcass.

Melamine is a decorative sheet stuck onto pressed wood (wood fibres chipped and compressed together in a separate block). The vast majority of office furniture is manufactured with this material.

Standard Melamine Color



Size 4 indicates 4 x 4 ft. Size 5 indicates 5 x 5 ft. Size 6 indicates 6 x 6 ft.

*Color Disclaimer

Flex Melamine may not look exactly as they appear on your computer screen. They may differ in appearance from one monitor to another due to several factors including individual settings (such as brightness and contrast), variances between monitor manufacturers, and different monitor types.


Flex Panel Fabric

Our selection of fabrics are ideal for office use. Choose and mix the colors on your fabric panel to match your workplace interior.

RED - PURPLE COLOR SERIES



BLUE COLOR SERIES



GREY - YELLOW COLOR SERIES



GREEN - TURQOISE COLOR SERIES

15-118	15-103	15-49	15-158	15-18
15-01	15-20	15-19	15-175	15-119
15-15	15-101	Series Name : Content: Width: Color Fastness to Rubbing Dry/Wet: Abrasion Resistance: Fire Proofing : by Cigarette		Small Pear 100% Polyester 52cm±2% AATCC8 ASTMD4966 CA117

<u>143</u>

FLEX OFFICE

FLEX ACOUSTIC MASTER Top Grade PET Fiber Acoustic Colorful Decoration Panels



144

APPLICATIONS

Commercial office space, restaurant, hotel, residence, school, studio, cinema, theater, fitness center, gymnasium, treatment room.

FEATURES



Denoise:

SGS tests, NRC (noise reduction coefficient) 0.85, largely reducing the noise pollution



Decorative Use:

The PET panel can be painted, embossed or made into various of acoustic decorative products as needed, suitable to be used as interior decorative facade



Antiflamming:

ASTEM E84 Grade A / EN 13501 Grade B



Easy Processing:

Lightweight, fast to install, edge and corner easy to process, can be cut into any size



Ecological

100% pure PET fiber made, recycable, non-toxic and odorless.

PRODUCT SPECIFICATION

Name: PET Fiber Acoustic Panels Elements: 100 PET Fiber Thickness: 3-25MM Density: 1000-3300g/m² Size: Standard 2440*1220mm, sizes can be customised.

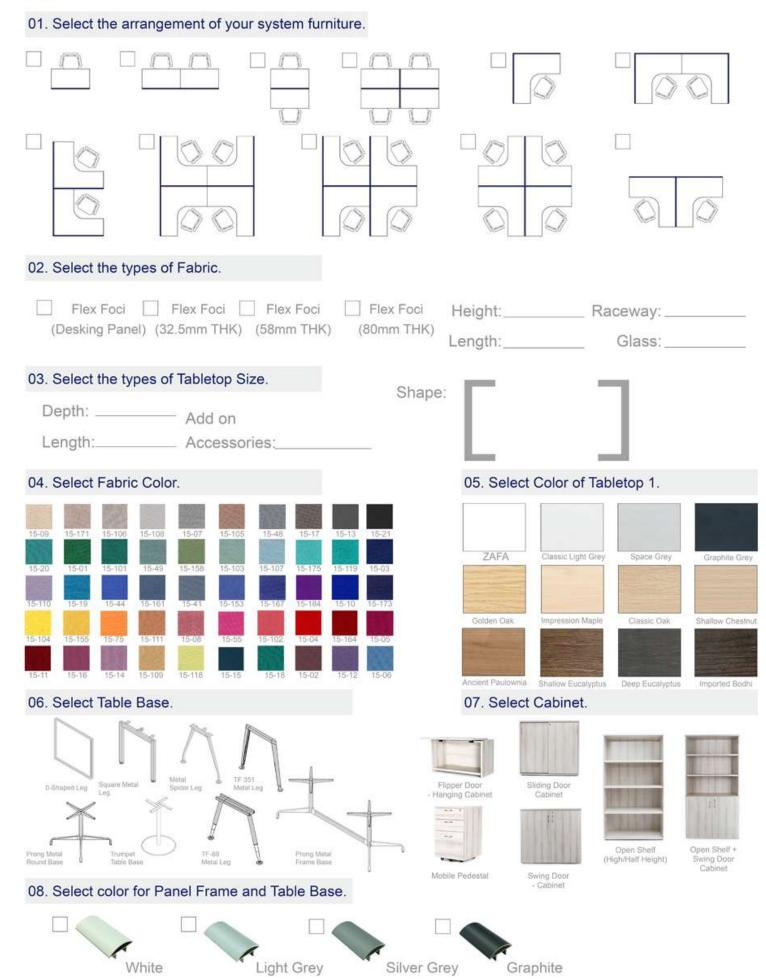
COLOR SELECTION



<u>145</u>

Conceive a Passion in Design

Before you make up your mind, follow steps 1-8 to check and choose for a better understanding of your needs.





FLEX OFFICE SYSTEM (S) PTE LTD

5 ANG MO KIO INDUSTRIAL PARK 2A #01-28 SINGAPORE 567760 TEL: (65) 6556 4561 / 6481 5072 FAX: (65) 6481 0323

E-mail: enquiry@flexoffice.com.sg

Website: www.flexoffice.com.sg